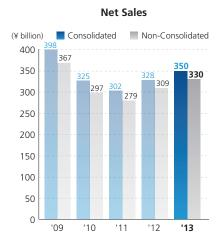
## **Consolidated Financial Highlights**

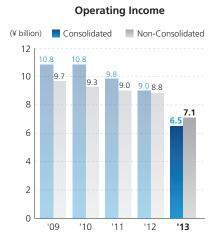
Penta-Ocean Construction Co., Ltd. and Consolidated Subsidiaries For the year ended March 31

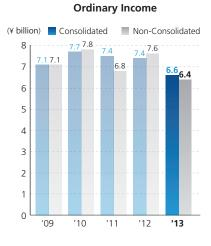
Million	s of yen	Thousands of U.S. dollars
2012	2013	2013
¥328,005	¥349,839	\$3,719,713
311,917	296,726	3,154,981
62,382	65,080	691,972
7,448	6,560	69,750
6,308	5,018	53,355
1,622	2,030	21,584
572	572	6,082
Υ	⁄en	U.S. dollars
¥218.19	¥227.63	\$2.42
5.67	7.10	0.08
2.00	2.00	0.02
	2012 ¥328,005 311,917 62,382 7,448 6,308 1,622 572 Y ¥218.19 5.67	¥328,005 ¥349,839 311,917 296,726 62,382 65,080 7,448 6,560 6,308 5,018 1,622 2,030 572 572  Yen

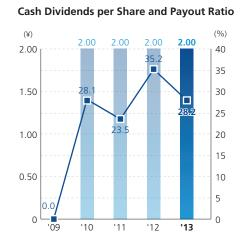
Note: Figures in U.S. dollars are converted for convenience only, at the rate of ¥94.05 per U.S.\$1, prevailing on March 31, 2013.

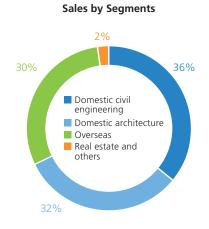
## Orders Received (¥ billion) Non-Consolidated 400 350 300 281 250 200 150 100 50 0 '09 '10 '11 '12 '13











## Disclaimer

The information contained in this annual report concerning Penta-Ocean Construction Co., Ltd.'s forward-looking statements and management plans are based on information available to the company at the time that it was created. Please note that actual results may differ from the forecasts indicated here due to a variety of future factors.