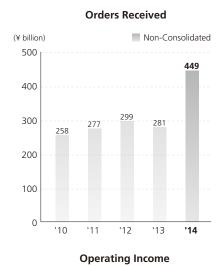
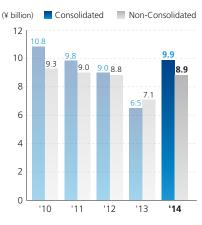
# **Consolidated Financial Highlights**

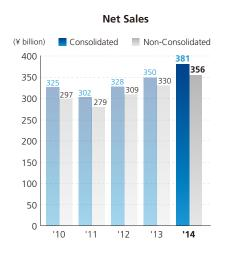
Penta-Ocean Construction Co., Ltd. and Consolidated Subsidiaries For the years ended March 31

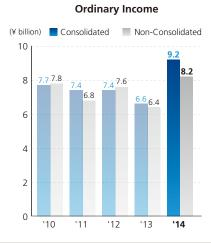
	Millions of yen		Thousands of U.S. dollars
	2013	2014	2014
Net Sales	¥349,839	¥381,182	\$3,703,673
Total Assets	296,726	301,627	2,930,694
Net Assets Excluding Minority Interests	65,080	67,339	654,285
Ordinary Income	6,560	9,160	89,001
Income before Income Taxes and Minority Interests	5,018	8,740	84,920
Net Income	2,030	3,763	36,562
Cash Dividends	572	572	5,558
Per share of common stock:	Yen		U.S. dollars
Net Assets Excluding Minority Interests	¥227.63	¥235.53	\$2.29
Net Income	7.10	13.16	0.13
Cash Dividends	2.00	2.00	0.02

Note: Figures in U.S. dollars are converted for convenience only, at the rate of ¥102.92 per U.S.\$1, prevailing on March 31, 2014.





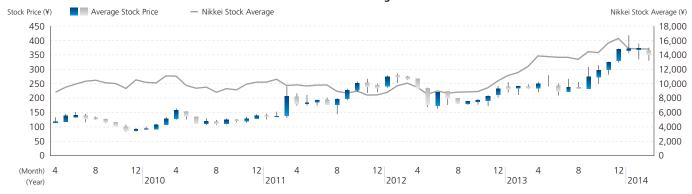




## Disclaimer

The information contained in this annual report concerning Penta-Ocean Construction Co., Ltd.'s forward-looking statements and management plans are based on information available to the company at the time that it was created. Please note that actual results may differ from the forecasts indicated here due to a variety of future factors.

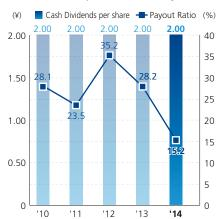
#### Stock Price Range



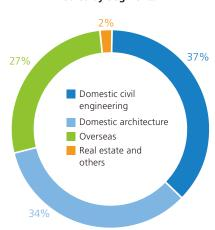
#### **Trading Volume**



#### Cash Dividends per Share and Payout Ratio



#### Sales by Segments




#### **Business Activities and Environmental Burden**

### **INPUT**

Power (kWh)*	12,945,000
Light oil (kl)	22,550,000
Heavy oil (kl)	20,197,000
Kerosene (kl)*	282
Concrete (t)	1,221,000
Asphalt concrete (t)	94,000
Rubble (m³)	1,052,000
Earth and sand (m³)	642,000

<sup>\*</sup> Site + office combined number

# **OUTPUT**



Environmental conservation/ restoration and communication



Creation of abundant environments



Handing over to the next generation